

Portable Davit System- Portable Base



FrenchCreek
FALL SAFETY

## 3-Piece Portable Base- 60" max width

Designed for manholes & other confined spaces where a portable base in needed.

# Specs

Weight Capacity-130-310 lbs ANSI

Capacity- 1 entrant only, 310 lb.

Item weight- 162.75 lbs.

Hardware Material- Powder coated aluminum, plated alloy steel

Lifeline- Galvanized steel wire

Standards- OSHA 1926.502 ANSI 1910.66

# Components

PD1- Davit Mast Assembly

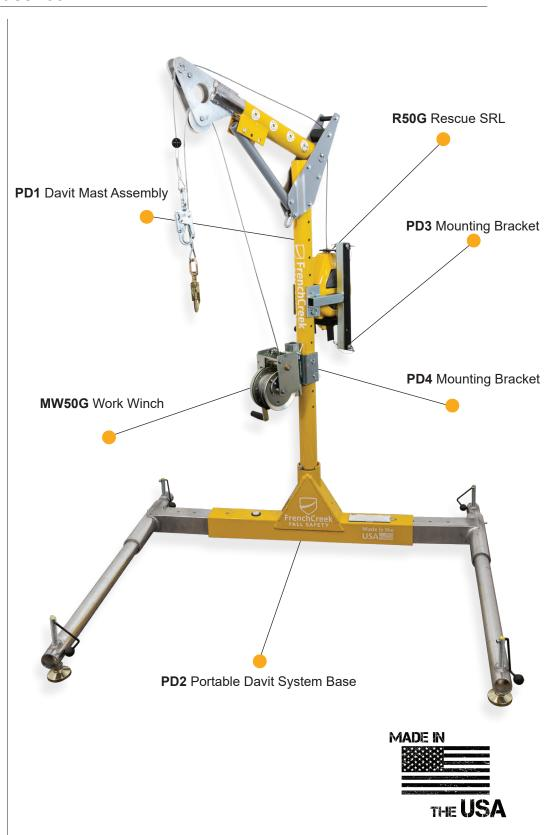
**PD2-** Portable Davit Base

**PD3**- R50G Mounting Bracket

**PD4**- MW50G Mounting Bracket

R50G-Rescue SRL

MW50G- Work Winch



# **Ordering Information**

#### **PD1 Davit Mast Assembly**

12"-30" offset reach



#### PD1

Davit mast assembly with telescoping adjustability from 12"-30". Includes attachment points for mechanical units. Used in conjunction with FrenchCreek Portable Davit system bases. Item weight 32.75 lbs.

# **PD2 Portable Davit System Base**

"36-60" adjustable base width



3-piece portable davit system base adjusts from 36"-60". For temporary application. Includes bullseye level, tool free height adjustment. Base material: powdercoated aluminum & stainless steel. Item weight 58 lbs.

#### **PD3 Mounting Bracket** Attaches R50G Rescue SRL



Used to attach R50G Rescue SRL to PD1 Davit Mast Assembly. Attaches with locking pins. Material: plated alloy steel. Item weight: 7.2 lbs.

#### **PD4 Mounting Bracket** Attaches MW50G Work Winch



#### PD4

Used to attach MW50G Work Winch to PD1 Davit Mast Assembly. Attaches with locking pins. Material: plated alloy steel. Item weight: 4.8 lbs.

#### **R50G Rescue SRL** ANSI Class SRL-R

3-way unit, 50' length



50' rescue SRL with raising/lowering capability. Mounts to PD1 Davit Mast Assembly using PD3 Mounting Bracket. Includes dual inertia braking system, pulleys & carabiner, load indicating snaphook. Three lifeline options: galvanized steel, stainless steel, technora rope. Aluminum cast housing. Item weight: 35 lbs.

#### **MW50G Work Winch** 50' length



#### MW50G

# FALL SAFETY

# Core Mount Sleeve Base- 9" deep sleeve

Ideally suited for recurrent access locations where mast can be easily moved.

# **Specs**

Weight Capacity-130-310 lbs. ANSI

Capacity- 1 entrant only, 310 lb.

Item weight- 114 lbs.

Hardware Material- Powder coated aluminum, plated alloy steel

Lifeline- Galvanized steel wire rope

Standards- OSHA 1926.502 ANSI 1910.66

# Components

PD1- Davit Mast Assembly

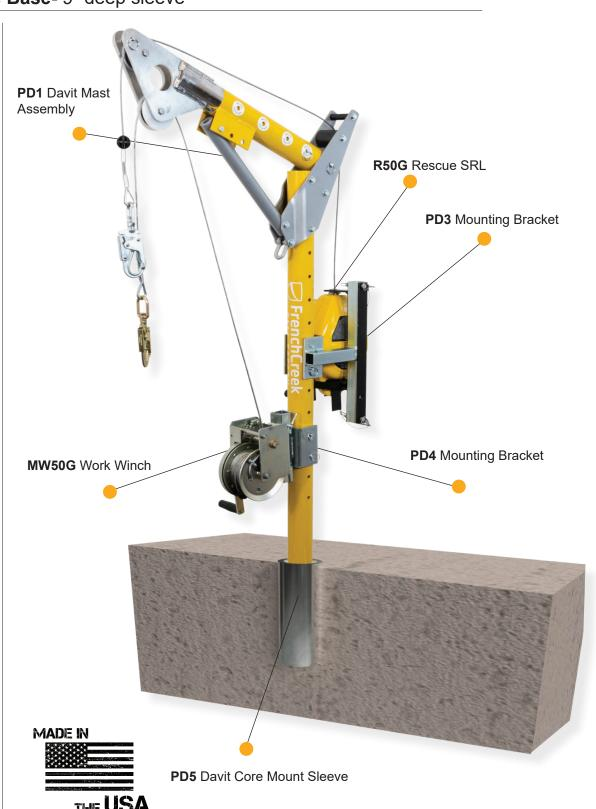
PD5- Davit Core Mount Sleeve

**PD3**- R50G Mounting Bracket

**PD4-** MW50G Mounting Bracket

R50G-Rescue SRL

MW50G- Work Winch



# **Ordering Information**

### **PD1 Davit Mast Assembly**

12"-30" offset reach



#### PD1

Davit mast assembly with telescoping adjustability from 12"-30". Includes attachment points for mechanical units. Used in conjunction with FrenchCreek Portable Davit system bases. Item weight 32.75 lbs.

#### **PD5 Core Mount Sleeve Base**

Fits 4" (0.10m) diameter core hole



#### РΓ

Designed for slip-in installation sleeve fits 4" diameter core hole. Sleeve 9" deep with PVC insert. Allows for 360° rotation of PD1 Davit Mast Assembly. Item weight: 9.7 lbs.

### PD3 Mounting Bracket

Attaches R50G Rescue SRL



#### PD:

Used to attach R50G Rescue SRL to PD1 Davit Mast Assembly. Attaches with locking pins. Material: plated alloy steel. Item weight: 7.2 lbs.

#### PD4 Mounting Bracket Attaches MW50G Work Winch



#### PD4

Used to attach MW50G Work Winch to PD1 Davit Mast Assembly. Attaches with locking pins. Material: plated alloy steel. Item weight: 4.8 lbs.

#### **R50G Rescue SRL** ANSI Class SRL-R

3-way unit, 50' length



#### R50G

50' rescue SRL with raising/lowering capability. Mounts to PD1 Davit Mast Assembly using PD3 Mounting Bracket. Includes dual inertia braking system, pulleys & carabiner, load indicating snaphook. Three lifeline options: galvanized steel, stainless steel, technora rope. Aluminum cast housing. Item weight: 35 lbs.

# MW50G Work Winch 50' length

#### MW50G

# FrenchCreek FALL SAFETY

## Floor Mount Cast-In-Place Base- 8"x12" Plate

Ideally suited for high traffic areas to reduce tripping hazards. Cast-in for new concrete construction.

# **Specs**

Weight Capacity-130-310 lbs. ANSI

Capacity- 1 entrant only, 310 lb. max

Item weight- 127 lbs.

Hardware Material- Powder coated aluminum, plated alloy steel

Lifeline- Galvanized steel wire rope

Standards- OSHA 1926.502 ANSI 1910.66

# Components

PD1- Davit Mast Assembly

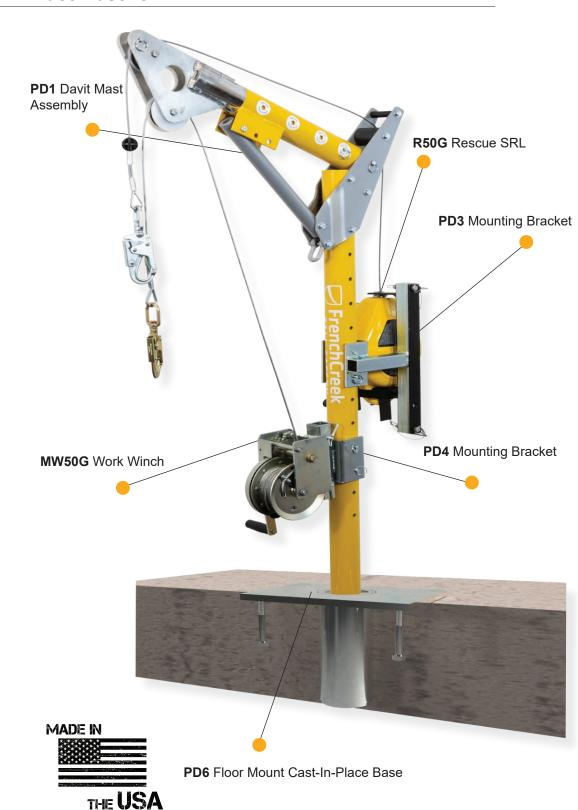
**PD6**- Floor Mount Cast-In-Place Base

PD3- R50G Mounting Bracket

PD4- MW50G Mounting Bracket

R50G-Rescue SRL

MW50G- Work Winch



# **Ordering Information**

## **PD1 Davit Mast Assembly**

12"-30" offset reach



#### PD1

Davit mast assembly with telescoping adjustability from 12"-30". Includes attachment points for mechanical units. Used in conjunction with FrenchCreek Portable Davit system bases. Item weight 32.75 lbs.

# PD6 Floor Mount Cast-In-Place Base

8"x12" plate with 4" support rods



#### PD

Cast-in design for new concrete construction installation. Allows for 360° rotation of PD1 Davit Mast Assembly. 9" deep sleeve with PVC insert. Item weight: 22 lbs.

#### PD3 Mounting Bracket Attaches R50G Rescue SRL



#### PD3

Used to attach R50G Rescue SRL to PD1 Davit Mast Assembly. Attaches with locking pins. Material: plated alloy steel. Item weight: 7.2 lbs.

# PD4 Mounting Bracket Attaches MW50G Work Winch



#### PD4

Used to attach MW50G Work Winch to PD1 Davit Mast Assembly. Attaches with locking pins. Material: plated alloy steel. Item weight: 4.8 lbs.

#### **R50G Rescue SRL** ANSI Class SRL-R

ANSI Class SRL-R 3-way unit, 50' length



#### R50G

50' rescue SRL with raising/lowering capability. Mounts to PD1 Davit Mast Assembly using PD3 Mounting Bracket. Includes dual inertia braking system, pulleys & carabiner, load indicating snaphook. Three lifeline options: galvanized steel, stainless steel, technora rope. Aluminum cast housing. Item weight: 35 lbs.

# MW50G Work Winch 50' length



#### MW50G

### Floor Mount Sleeve Base- 9" Tall Sleeve Insert

Designed for confined space entry and rescue when recurring access is needed for concrete or structural steel.

## **Specs**

Weight Capacity-130-310 lbs. ANSI

Capacity- 1 entrant only, 310 lb. max

Item weight- 136.75 lbs.

Hardware Material- Powder coated aluminum, plated alloy steel

Lifeline- Galvanized steel wire rope

Standards- OSHA 1926.502 ANSI 1910.66

# Components

PD1- Davit Mast Assembly

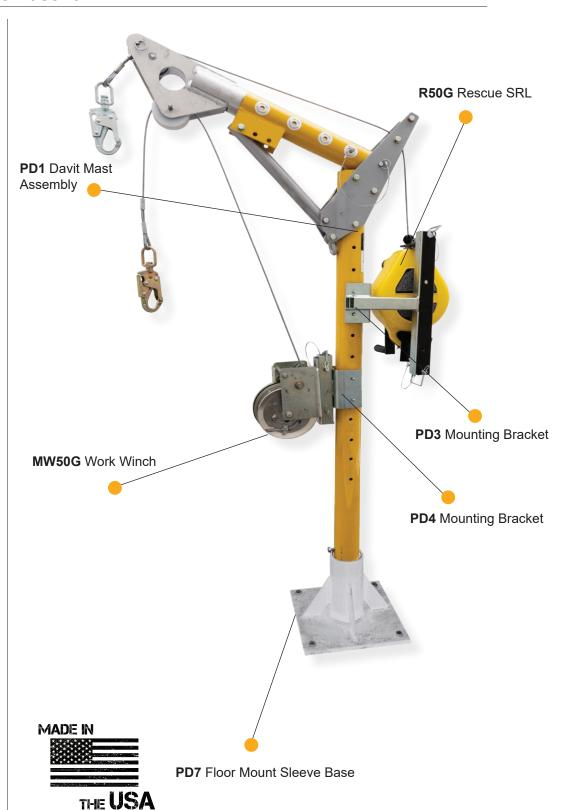
**PD7**- Floor Mount Sleeve Base

PD3- R50G Mounting Bracket

**PD4-** MW50G Mounting Bracket

R50G- Rescue SRL

MW50G- Work Winch



# **Ordering Information**

### **PD1 Davit Mast Assembly**

12"-30" offset reach



#### PD1

Davit mast assembly with telescoping adjustability from 12"-30". Includes attachment points for mechanical units. Used in conjunction with FrenchCreek Portable Davit system bases. Item weight 32.75 lbs.

## **PD7 Floor Mount Sleeve Base**

9" Deep Sleeve Insert



#### PD

Bolt on design for existing steel and concrete installation. Allows for 360° rotation of PD1 Davit Mast Assembly. 9" tall sleeve with PVC insert. Item weight: 32 lbs.

# PD3 Mounting Bracket

Attaches R50G Rescue SRL



#### PD

Used to attach R50G Rescue SRL to PD1 Davit Mast Assembly. Attaches with locking pins. Material: plated alloy steel. Item weight: 7.2 lbs.

# PD4 Mounting Bracket Attaches MW50G Work Winch



#### PD4

Used to attach MW50G Work Winch to PD1 Davit Mast Assembly. Attaches with locking pins. Material: plated alloy steel. Item weight: 4.8 lbs.

# R50G Rescue SRL

ANSI Class SRL-R 3-way unit, 50' length



#### R500

50' rescue SRL with raising/lowering capability. Mounts to PD1 Davit Mast Assembly using PD3 Mounting Bracket. Includes dual inertia braking system, pulleys & carabiner, load indicating snaphook. Three lifeline options: galvanized steel, stainless steel, technora rope. Aluminum cast housing. Item weight: 35 lbs.

# MW50G Work Winch 50' length



#### MW50G

### Wall Mount Sleeve Base- 9" Tall Sleeve Insert

Designed for confined space entry and rescue for vertical concrete or steel structures. Can be bolted or welded.

# Specs

Weight Capacity-130-310 lbs. ANSI

Capacity- 1 entrant only, 310 lb. max

Item weight- 117.75 lbs.

Hardware Material- Powder coated aluminum, plated alloy

Lifeline- Galvanized steel wire rope

Standards- OSHA 1926.502 ANSI 1910.66

# Components

PD1- Davit Mast Assembly

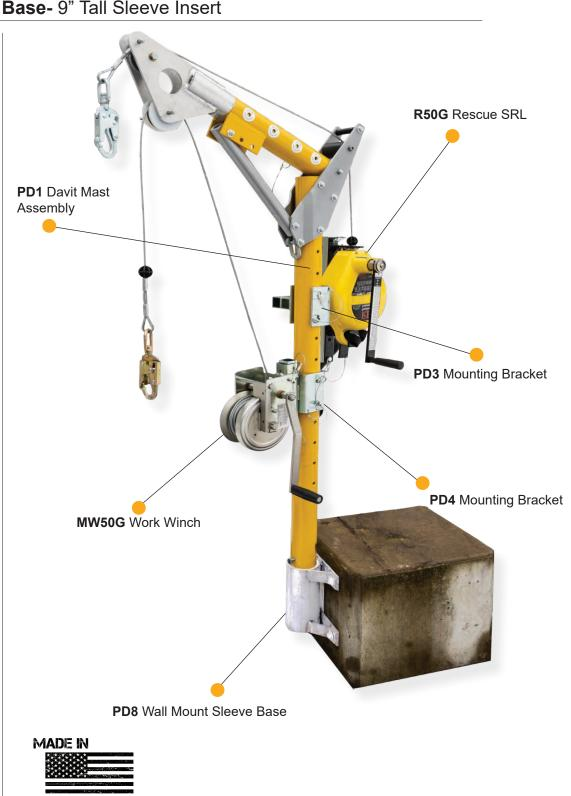
PD8- Wall Mount Sleeve

**PD3**- R50G Mounting Bracket

**PD4**- MW50G Mounting Bracket

R50G-Rescue SRL

MW50G- Work Winch



# **Ordering Information**

## **PD1 Davit Mast Assembly**

12"-30" offset reach



#### PD1

Davit mast assembly with telescoping adjustability from 12"-30". Includes attachment points for mechanical units. Used in conjunction with FrenchCreek Portable Davit system bases. Item weight 32.75 lbs.

## **PD8 Wall Mount Sleeve Base**

9" Deep Sleeve Insert



Bolt on design for existing steel and concrete vertical installation. Allows for 360° rotation of PD1 Davit Mast Assembly. 9" tall sleeve with PVC insert. Item weight: 13 lbs.

# **PD3 Mounting Bracket**

Attaches R50G Rescue SRL



Used to attach R50G Rescue SRL to PD1 Davit Mast Assembly. Attaches with locking pins. Material: plated alloy steel. Item weight: 7.2 lbs.

#### **PD4 Mounting Bracket** Attaches MW50G Work Winch



### PD4

Used to attach MW50G Work Winch to PD1 Davit Mast Assembly. Attaches with locking pins. Material: plated alloy steel. Item weight: 4.8 lbs.

#### **R50G Rescue SRL** ANSI Class SRL-R

3-way unit, 50' length



50' rescue SRL with raising/lowering capability. Mounts to PD1 Davit Mast Assembly using PD3 Mounting Bracket. Includes dual inertia braking system, pulleys & carabiner, load indicating snaphook. Three lifeline options: galvanized steel, stainless steel, technora rope. Aluminum cast housing. Item weight: 35 lbs.

# **MW50G Work Winch**

50' length



#### MW50G

Portable Davit System- Barrel Mount Davit Base

## Barrel Mount Davit Base- 1/2" to 3-1/2" thick

Designed for bolt on installation to existing edges, walls and other properly rated structures.

# Specs

Weight Capacity-130-310 lbs. ANSI

Capacity- 1 entrant only, 310 lb. max

Item weight- 136.75 lbs.

Hardware Material- Powder coated aluminum, plated alloy

Lifeline- Galvanized steel wire rope

Standards- OSHA 1926.502 ANSI 1910.66

# Components

PD1- Davit Mast Assembly

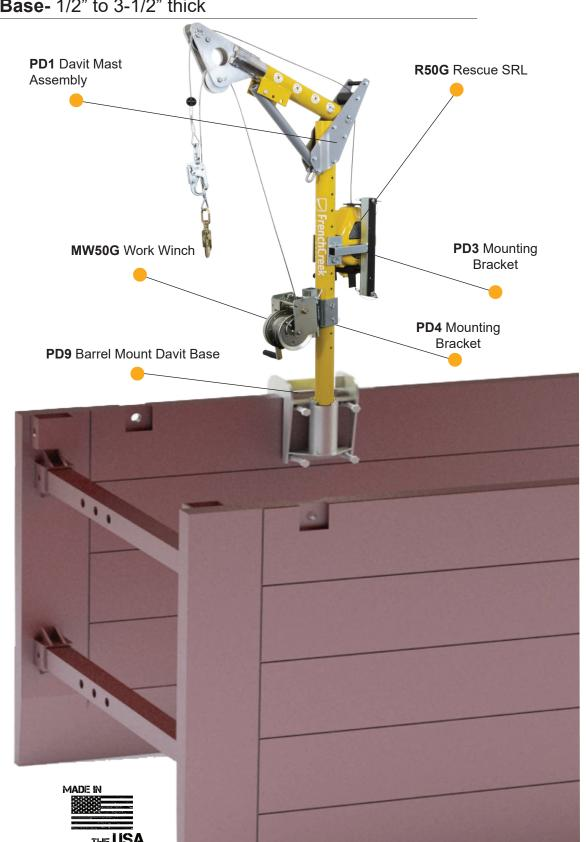
PD9- Barrel Mount Davit Base

PD3- R50G Mounting Bracket

PD4- MW50G Mounting Bracket

R50G-Rescue SRL

MW50G- Work Winch



# **Ordering Information**

### **PD1 Davit Mast Assembly**

12"-30" offset reach



#### PD1

Davit mast assembly with telescoping adjustability from 12"-30". Includes attachment points for mechanical units. Used in conjunction with FrenchCreek Portable Davit system bases. Item weight 32.75 lbs.

#### **PD9 Barrel Mount Davit Base**

Attaches to properly rated structures 1/2" to 3-1/2" thick.



Attaches to properly rated structures 1/2" to 3-1/2" thick. 4pcs. 3/4" x 5" hex head set screws for securing to structure. Zinc plated welded steel construction with PVC mast sleeve insert. 180° mast

rotation. 9" tall sleeve PVC insert. Item weight 32 lbs.

#### **PD3 Mounting Bracket** Attaches R50G Rescue SRL



Used to attach R50G Rescue SRL to PD1 Davit Mast Assembly. Attaches with locking pins. Material: plated alloy steel. Item weight: 7.2 lbs.

#### **PD4 Mounting Bracket** Attaches MW50G Work Winch



#### PD4

Used to attach MW50G Work Winch to PD1 Davit Mast Assembly. Attaches with locking pins. Material: plated alloy steel. Item weight: 4.8 lbs.

#### **R50G Rescue SRL** ANSI Class SRL-R 3-way unit, 50' length



50' rescue SRL with raising/lowering capability. Mounts to PD1 Davit Mast Assembly using PD3 Mounting Bracket. Includes dual inertia braking system, pulleys & carabiner, load indicating snaphook. Three lifeline options: galvanized steel, stainless steel, technora rope. Aluminum cast housing. Item weight: 35 lbs.

#### **MW50G Work Winch** 50' length



#### MW50G

# FrenchCreek FALL SAFETY

# Hitch Mount System- For Class 3 Minimum Vehicle Trailer Hitch

Designed to be used as a portable anchorage connector. Commonly used with rescue vehicles.

## **Specs**

Weight Capacity-130-310 lbs. ANSI

Capacity- 1 entrant only, 310 lb. max

Item weight- 158.75 lbs.

Hardware Material- Powder coated aluminum, plated alloy steel

Lifeline- Galvanized steel wire rope

Standards- OSHA 1926.502 ANSI 1910.66

# Components

PD1- Davit Mast Assembly


PD10- Hitch Mount System

PD3- R50G Mounting Bracket

**PD4**- MW50G Mounting Bracket

R50G-Rescue SRL

MW50G- Work Winch



# **Ordering Information**

#### **PD1 Davit Mast Assembly**

12"-30" offset reach



#### PD1

Davit mast assembly with telescoping adjustability from 12"-30". Includes attachment points for mechanical units. Used in conjunction with FrenchCreek Portable Davit system bases. Item weight 32.75 lbs.

#### **PD10 Hitch Mount System**

Installs into class 3 minimum vehicle trailer hitch.



#### PD10

Installs into class 3 minimum vehicle trailer hitch, 2" square receiver. 6"-30" height adjustment range provided in 1" increments. 9" tall plated carbon sleeve with insert. Compatible with PD1 Davit Mast Assembly. Weight 54 lbs.

# PD3 Mounting Bracket

Attaches R50G Rescue SRL



#### PD3

Used to attach R50G Rescue SRL to PD1 Davit Mast Assembly. Attaches with locking pins. Material: plated alloy steel. Item weight: 7.2 lbs.

#### PD4 Mounting Bracket Attaches MW50G Work Winch



#### PD4

Used to attach MW50G Work Winch to PD1 Davit Mast Assembly. Attaches with locking pins. Material: plated alloy steel. Item weight: 4.8 lbs.

#### R50G Rescue SRL ANSI Class SRL-R

ANSI Class SRL-R 3-way unit, 50' length



#### R50G

50' rescue SRL with raising/lowering capability. Mounts to PD1 Davit Mast Assembly using PD3 Mounting Bracket. Includes dual inertia braking system, pulleys & carabiner, load indicating snaphook. Three lifeline options: galvanized steel, stainless steel, technora rope. Aluminum cast housing. Item weight: 35 lbs.

# MW50G Work Winch 50' length



#### MW50G





# fcsafety.com

©2022 FrenchCreek Production Inc. 100 N. 13th St. Franklin, PA 16323

Please call to locate your nearest distributor 877.228.9327 814.437.1808

Tools shown not included.

Product descriptions and specifications herein may change without notice.

PDS-LIT2













Proud Member of: